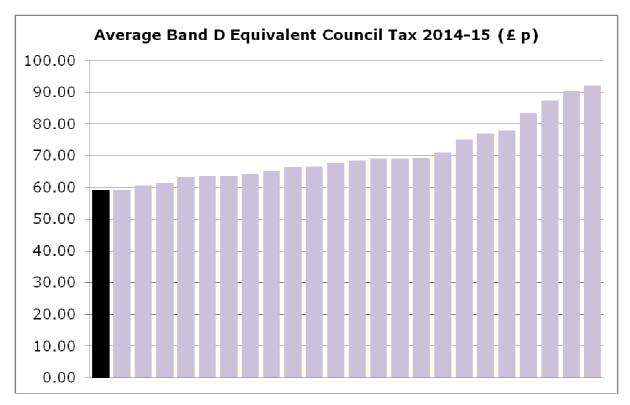
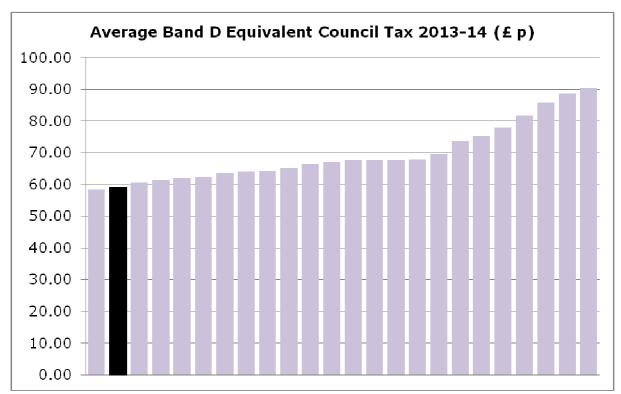
Senior Management Team Remuneration and Performance Review Appendix 6

This statistical report displays figures for Buckinghamshire & Milton Keynes Fire and Rescue Service (BMKFRS) compared against other combined fire authorities. The bars representing BMKFRS have been highlighted black.

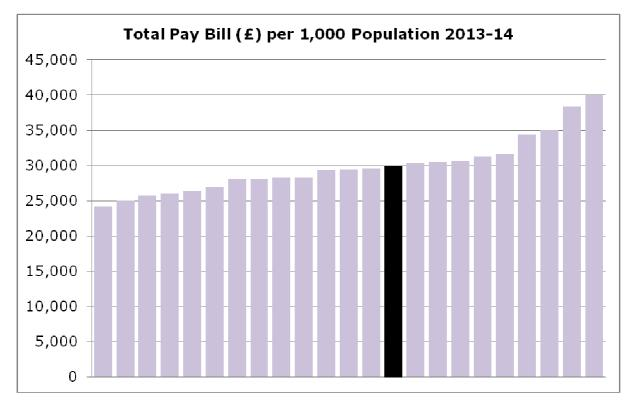


Average Band D Equivalent Council Tax



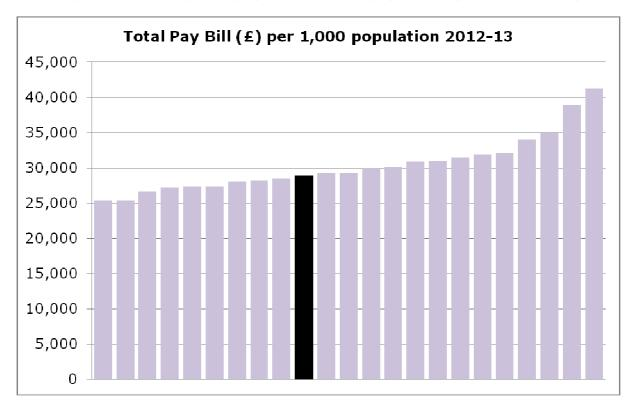
Source: Fire and Rescue Service Statistics (2010 to 2014) CIPFA Statistical Information Service © 2014 Executive Committee (Item 9), 4 February 2015

Senior Management Team Remuneration and Performance Review Appendix 6



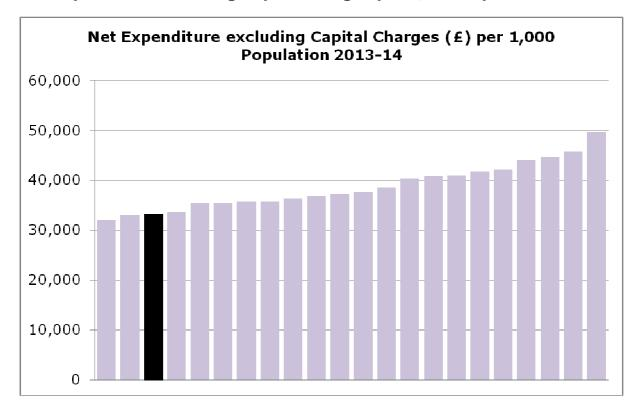
Total Pay Bill per 1,000 Population

NB The above figure for BMKFRS includes a one-off payment of £1.9m to reduce the deficit on the Local Government Pension Scheme. The figure excluding this amount is £27,449. This would place BMKFRS as the 7^{th} lowest spending authority in 2013-14 by total pay bill per 1,000 population (10^{th} in 2012-13).

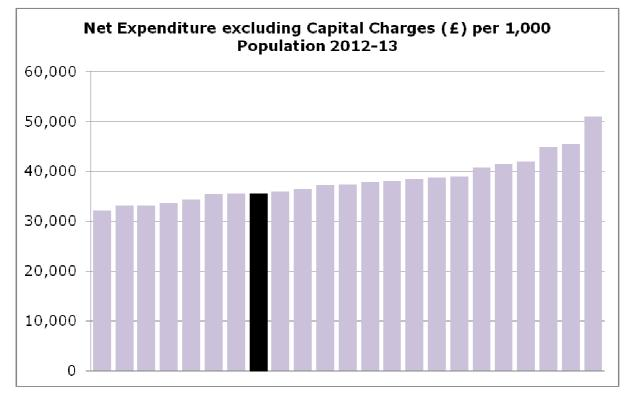


Source: Fire and Rescue Service Statistics (2010 to 2014) CIPFA Statistical Information Service © 2014 Executive Committee (Item 9), 4 February 2015

Senior Management Team Remuneration and Performance Review Appendix 6







Source: Fire and Rescue Service Statistics (2010 to 2014) CIPFA Statistical Information Service © 2014 Executive Committee (Item 9), 4 February 2015